Fire Occurrence in Side Crashes Based on NASS/CDS

Kennerly H. Digges Motor Vehicle Fire Research Institute







Data Sources

The Fatality Analysis Reporting System (FARS) years 1979 to 2005

The National Automotive Sampling System -Crashworthiness Data System (NASS/CDS) 1997-2006







Definitions

FARS Fires – Any vehicle in the FARS file where there was both a fatality and a fire.


FARS MHV (Most Harmful Event) *Fires* – The FARS cases where fire was the most harmful event that occurred to the vehicle.

The MHV does not necessarily apply to the people in the vehicle. Therefore, one can not assume that the most harmful event for a vehicle was the cause of the death or injury for any specific individual within the vehicle.

NASS Major Fire – Any NASS case where fire enters the occupant compartment



A Major Fire in NASS





Presentation Outline – Fires in Side Crashes

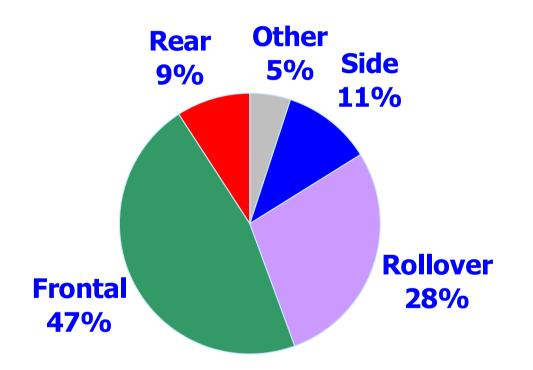
n Overview of Fires in FARS

- Side crashes relative to other crash modes
- n NASS/CDS Data on Side Crashes with Major Fires
- n Examination of Eight Cases in NASS where Fire may have contributed to the Fatality

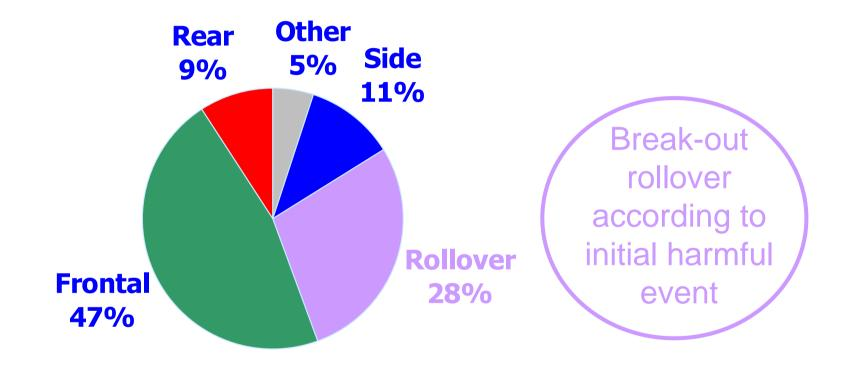
n Conclusions



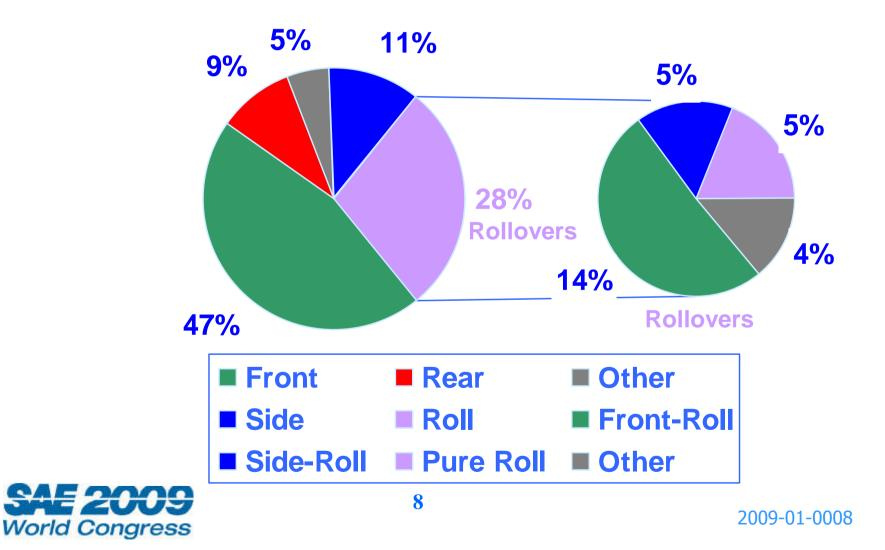


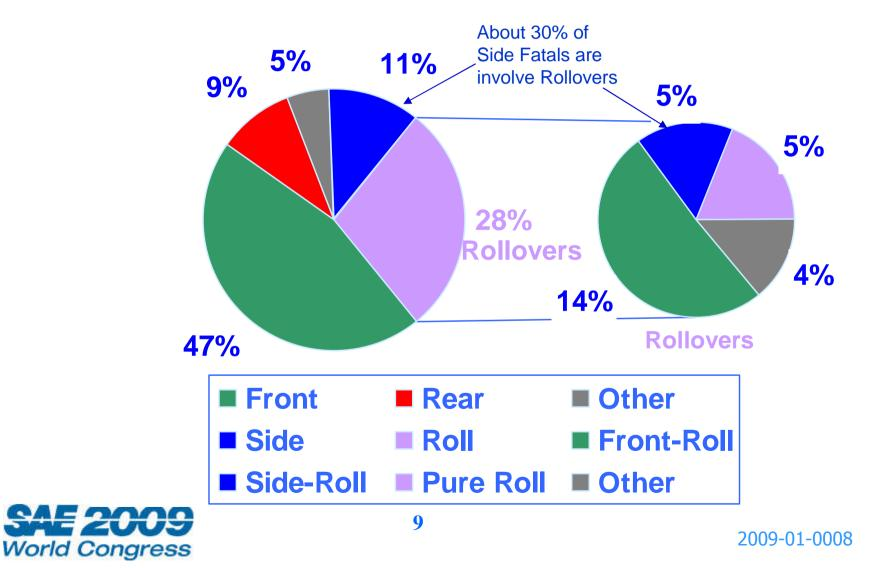












Presentation Outline – Fires in Side Crashes

n Overview of Fires in FARS

- Side crashes relative to other crash modes
- n NASS/CDS Data on Side Crashes with Major Fires
- n Examination of Eight Cases in NASS where Fire may have contributed to the Fatality

n Conclusions





NASS/CDS Data on Frontal Crashes with Major Fires and Fires with Fatalities

The National Automotive Sampling System/Crashworthiness Data System (NASS/CDS) 1997-2006 –

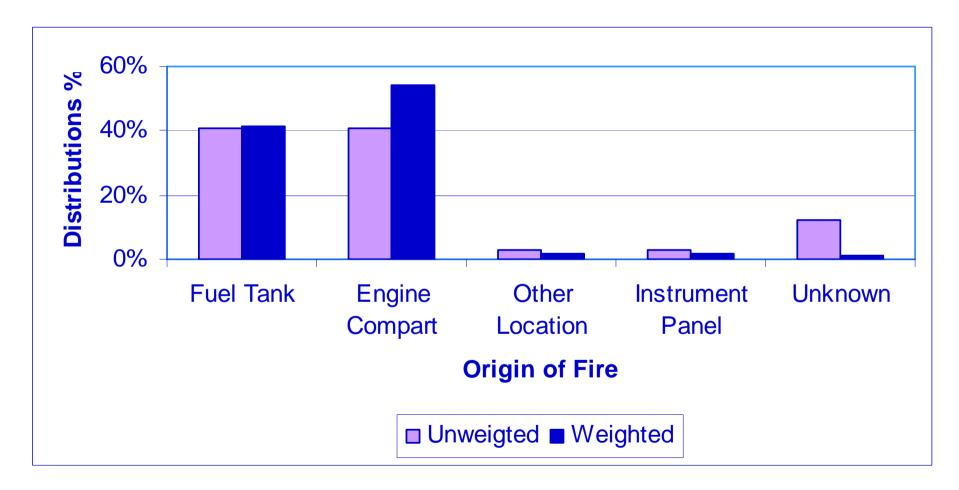
∧ Vehicles less that 10 years old

M When weighted expands to 3,216 vehicles

Small numbers – requires comparison of weighted and unweighted data to confirm trends

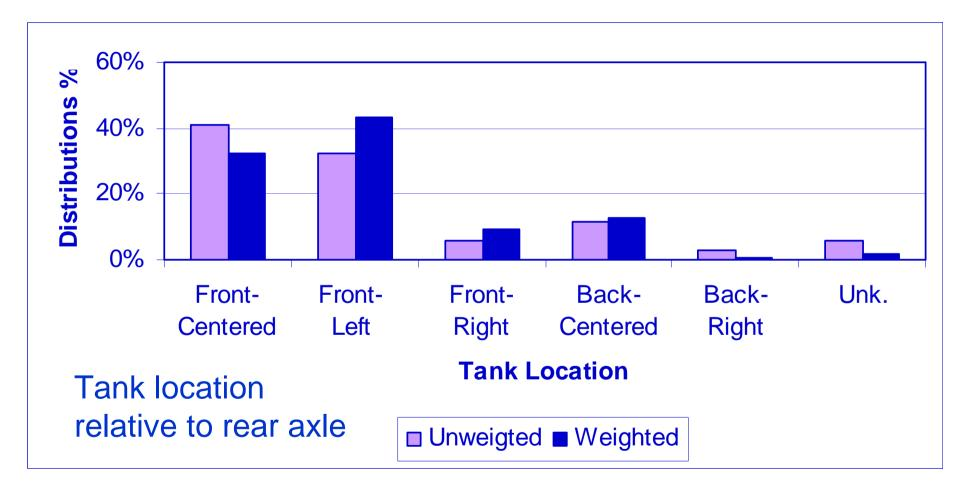


Distribution of Major Fires - Side Impacts Vehicles <10 Years Old by Fire Origin



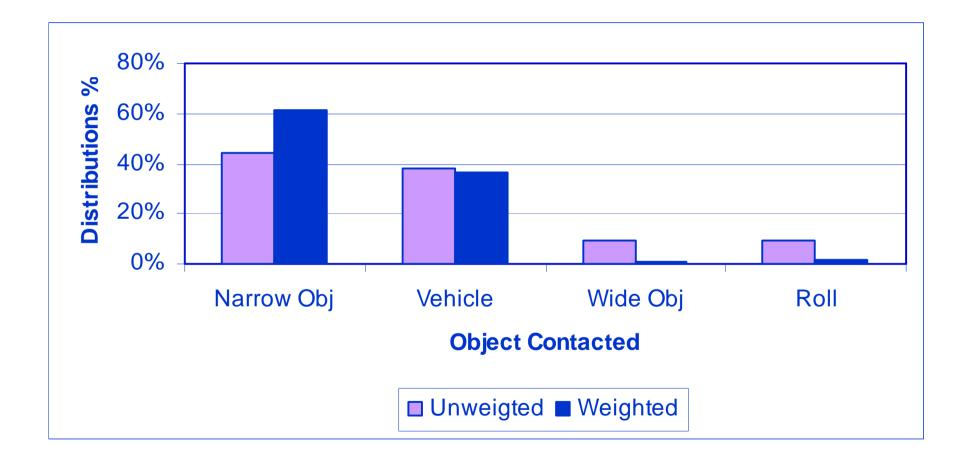


Fuel Tank Location in Major Fires – Side Impacts Vehicles <10 Years Old



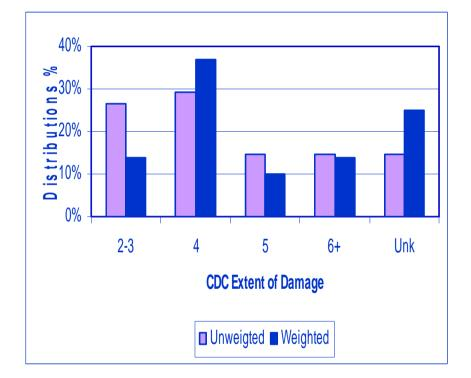


1st Object Contacted - Major Fires in Side Crashes– Vehicles Less than 10 Years Old



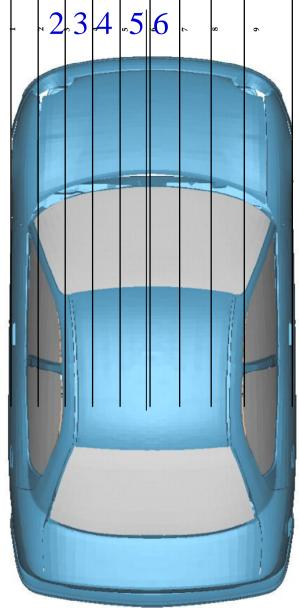


CDC Extent of Damage



Major Fires in Side Crashes– Vehicles Less than 10 Years Old





2009-01-0008

>-

Presentation Outline – Fires in Side Crashes

- n Overview of Fires in FARS
 - Side crashes relative to other crash modes
- n NASS/CDS Data on Side Crashes with Major Fires
- n Examination of Eight Cases in NASS where Fire may have contributed to the Fatality



n Conclusions



Data Set Involving Fatalities

- ▲ 19 with fatalities
- - In most cases MAIS 3 or 4
 - One case MAIS 5

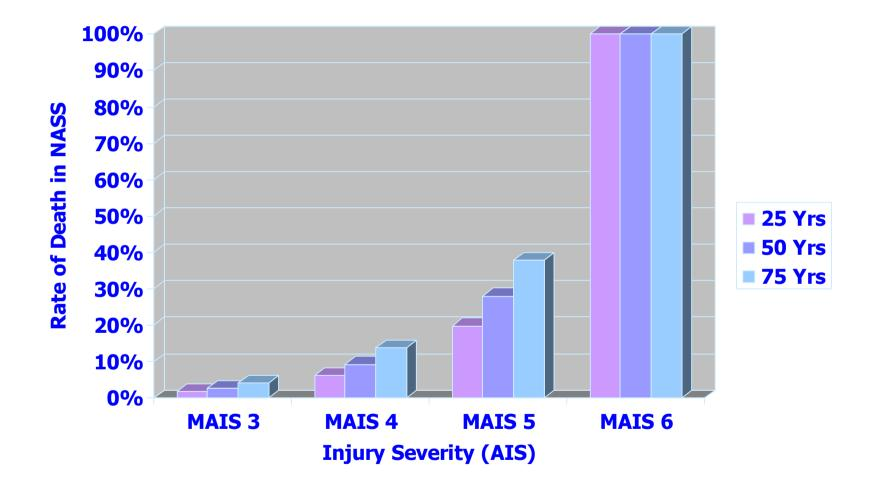


Side Crashes with Fires and Fatalities

Fire Origin	Objects Contacted	Damage	Comments
Engine			
Compartment	Narrow Object	Severe	Impact near front wheels
Fuel tank	Narrow Object	Severe	Hydroplaned; Impact at occupant compartment
Fuel tank	Narrow Object	Severe	Impact at occupant compartment
Fuel tank	Narrow Object	Severe	Barrier sideswipe+ pole impact
	Roll + Vehicle + 1/4	Very	
Fuel tank	Roll	Severe	Occupant compartment impact
Fuel tank	1 Vehicle + 2 Narrow Objects	Severe	Impact near rear fuel tank
Fuel tank	Traffic Barrier/Light Pole + Rollover	Moderate	Rollover followed impact
Fuel tank	Impact Attenuator + Rollover	Moderate	Fuel system damage during rollover



MAIS Rate of Death for 3 Age Groups






Definitions

CDC – Extent of Damage CDC 5 ~ $\frac{1}{2}$ vehicle width

CMAIS – Max AIS from crash injuries



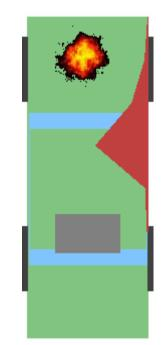


2009-01-0008

>_

Side Impact with Engine Compartment Fire – Narrow Object Impact





Case 1998 49 95



CDC-4 Damage Profile






Narrow Object Impacts

22





Sideswipe + Narrow Object



1 vehicle impact + 2 narrow impacts


Impact near rear fuel tank





Rollover + Vehicle front-to-side impact + ¹/₄ Rollover Driver would probably have died from crash injuries





Side Impacts Followed by Rollovers



Presentation Outline – Fires in Side Crashes

- n Overview of Fires in FARS
 - Side crashes relative to other crash modes
- n NASS/CDS Data on Side Crashes with Major Fires
- n Examination of Eight Cases in NASS where Fire may have contributed to the Fatality



n Conclusions



Conclusions

Data from NASS/CDS 1997-2006 – Vehicles less than 10 years old; Side Impacts with Major Fires

- № 19 with fatalities



Conclusions – Fire Origin

Fuel Tank- 40% unweighted; 41% weighted Engine Comp- 40% unweighted; 54% weighted



Conclusions – Side Impact Fires

Narrow objects are most frequently impacted – 60% (weighted data)

Most side impacts with major fire incur damage of CDC 4+

Entrapment rate was:



Conclusions – Fire Cases with Fatalities

FROM FARS DATA:

- Side Impacts represent 16% of the fatalities with fire as MHE
- About 30% of these cases also involve rollovers FROM NASS DATA:
- Rollovers were observed in 3 of 8 NASS cases with fire related fatalities
- Side impacts without rollovers generally involve severe side damage; CDC 4+ (NASS)



Conclusions- Major Threats; Fires in Side Impacts

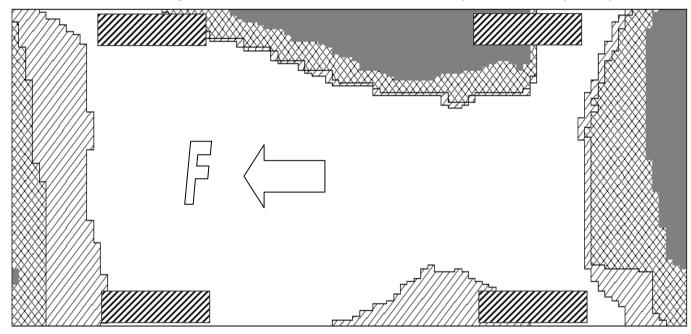
Impacts with narrow objects with CDC 4 and above.

Rollovers following the side impact.



Damage Patterns where Fuel Leakage Occurred

Drivers Only, Fuel Leak Involved Crashes (% of all impacts)



⁷ Crashes 1^{7} 5^{7} 10^{7} 25^{7} 50^{7} Frequency that damage occurs in a given location

From Paper SAE 2006-01- 0789 by G. Bahouth





The End





